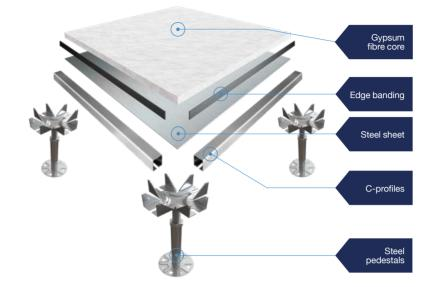
CASO DIN EN 12825: 2002

30B-SW

ELEMENT CLASS 5


The Tate Caso raised access floor system consists of high-quality floor panels with a highly compressed gypsum fibre core and a circumferential edge protection banding. A steel sheet is applied to the underside of the panel, which contributes to increasing the load-bearing capacity. In conjunction with an appropriately sized substructure, this raised floor system achieves the technical values described below.



Panels	
Thickness	approx. 30,5 mm nominal
Weight per panel	approx. 18,5 kg
Dimensions	600 mm x 600 mm
Core material	high-density mineral gypsum fibreboard
Building material class	A1/A2
Edge banding	circumferential
Panel face	surface coverings suitable for raised access floors, e.g. homogeneous vinyl, linoleum, HPL, are installed ex works
Panel bottom	Steel sheet

Substructures

Pedestal dimensions with tube of at least 24 x 2 mm or to suit the required installation height including SSP or SSL head.

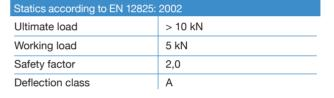


Support:

C-PE support 38 x 38 x 1 mm with 4 cams

C-profile:

40 x 40 mm with a material thickness of 2.0 mm



Fire protection according to DIN 4102-2: 1977

Fire-resistance class

F30 up to clear heights of 1210 mm depending on the substructure used



Please scan the QR code or click here to go to the current product page.





Tate Global GmbH Zum Stadion 4, 63808 Haibach, Germany T: +49 (0) 6021 63949-0 E: infoDE@tateglobal.com W: tateglobal.com/de



© 2025 Tate Global GmbH. Tate Global GmbH reserves the right to amend or add to the product specifications without prior notice as part of our commitment to continuous improvements and the observance of legal changes. tate-caso-30B-SW-datasheet-en-de-v1 6/2025